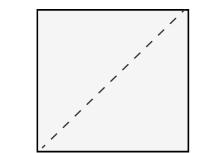
BUILD A FLOWER WALL

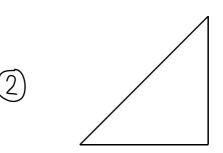
GUS FISHER



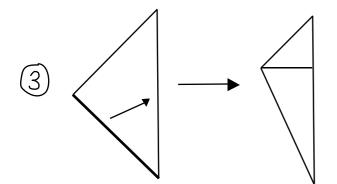


(5

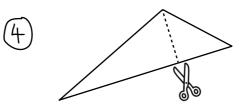
Take your paper square and fold in half diagonally to form a triangle



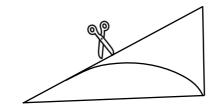
Fold in half two more times until you have a smaller triangle




Rotate the triangle and fold the bottom short edge towards the long edge



Cut along the horizontal edge



Draw a curve along the folded edge to create the shape of your petal and cut off the excess



Unfold the flower and decorate, then attach tape and stick on the wall